
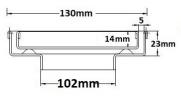




## ARCHITECTURAL **GRATES + DRAINS**



Code SQP100Ti20DN100Brass Range Square Grate Style Ti **Category** Square Floor Waste **Channel Material Stainless Steel** Steel Grade 316



Grates longer than 1500mm supplied in sections. Tile Inserts longer than 1200mm supplied in sections. Channels over 3000mm supplied in sections with joiner. +/-2mm tolerance on

# SQP100Ti20DN100B rass

# **Square Floor Waste**

Square Floor waste with Tile Insert with Brass **Finish** 

The SQP100Ti is a premium floor waste drain.

The SQ Range of floor waste units allow the integration of a standard floor waste with Stormtech linear drainage.

Tile Insert Floor waste measures 130mm x 130mm.


This waste is finished in brass.

It is suitable for tiles up to 12mm thick.

### **SPECIFICATIONS + DIMENSIONS**

**Channel Width** 130mm **Channel Depth** 23mm Length(s) 130mm **Outlet Size DN100** 

#### STORMTECH COLOUR FINISHES



Electroplate finishes subject to natural variation with time and local environment. Factors such as pools/surf beaches may require electropolishing. Contact us for suitability.

#### **PRODUCT APPLICATIONS**

Bathroom Drainage Hospitality Drainage **Shower Drainage** Multi-Residential Drainage

Copyright © Stormtech Pty Ltd. Patent 733361. Drawings not to scale, please use dimensions shown. Downloaded 15/09/2025 (please check for updates)





